

TEMPRID iPAD APPLICATION




UXP/UI Development

April 24, 2014



# Document Guide

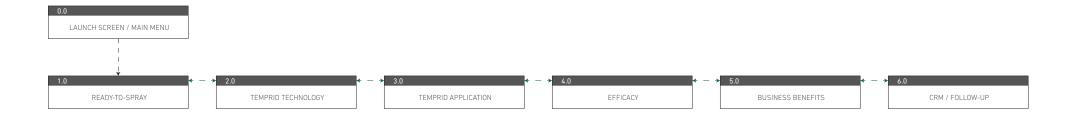








## user flow Content Scenerios





# user flow 1.0 Ready-To-Spray



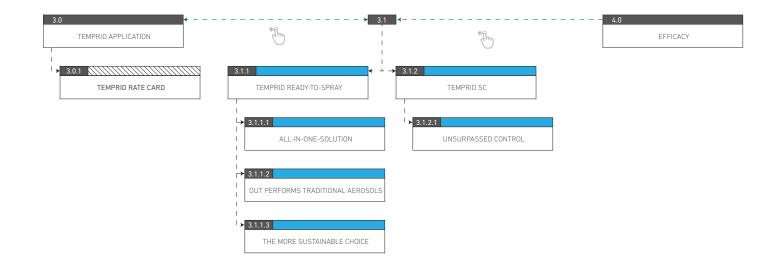


# USER FLOW 2.0 Temprid Technology



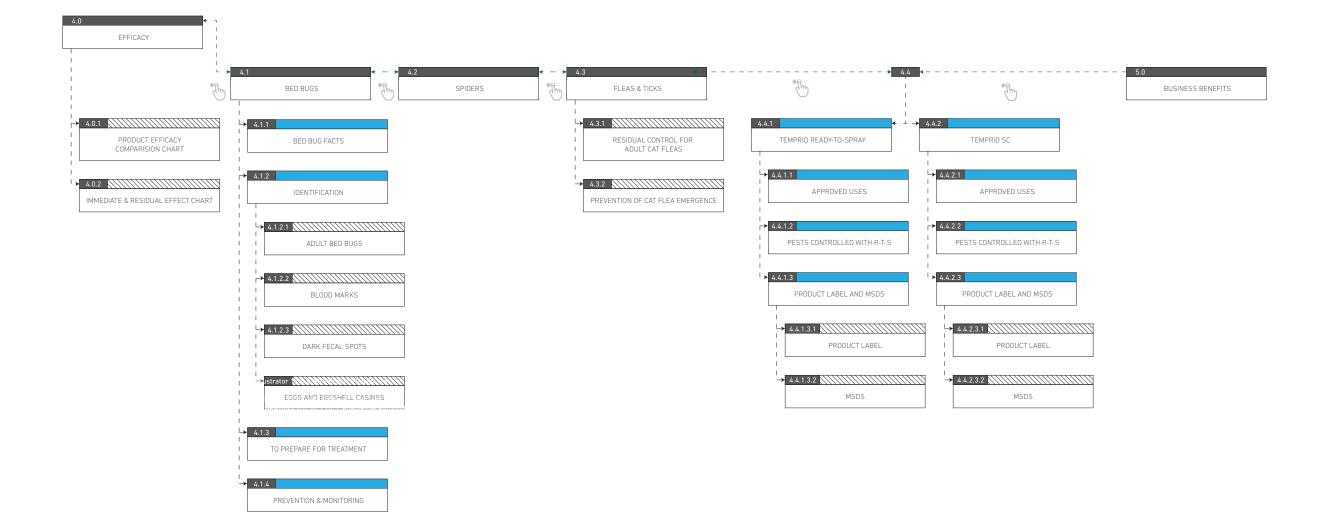


# user FLOW 3.0 Application



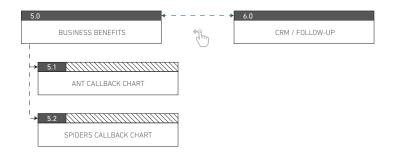


# user flow 4.0 Efficacy



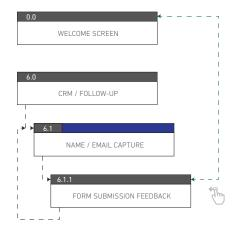


## USER FLOW 5.0 Business Benefits





# USER FLOW 6.0 CRM - Email Capture

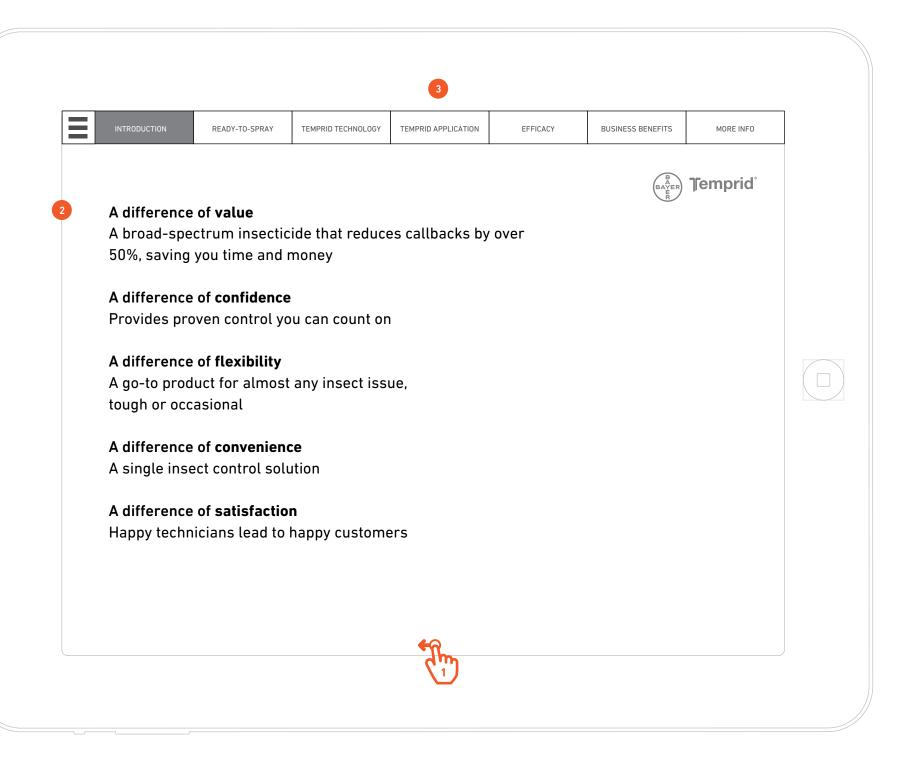




# wireframes 0.0 Introduction

### Funtionality

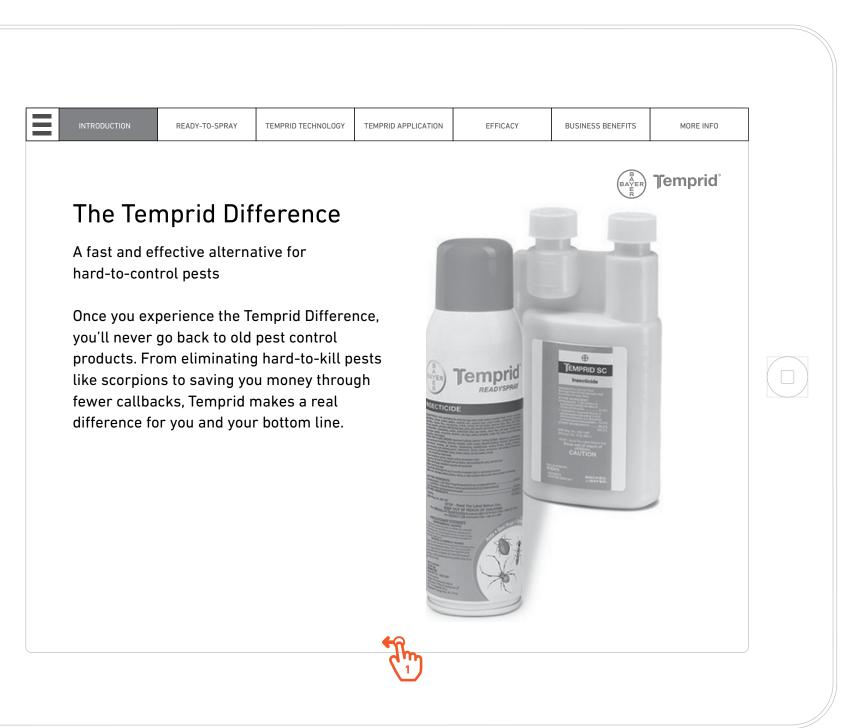
- 1 Swipe to continue to next screen.
- 2 Introduction will consist of an animation of screen content.
- 3 App navigation widget: Visible at all times and contains "breadcrumb" identification to provide users constent feedback of where they are within the app at all times.



# wireframes 0.0 Welcome Screen

#### Funtionality

1 Swipe to continue to next screen.

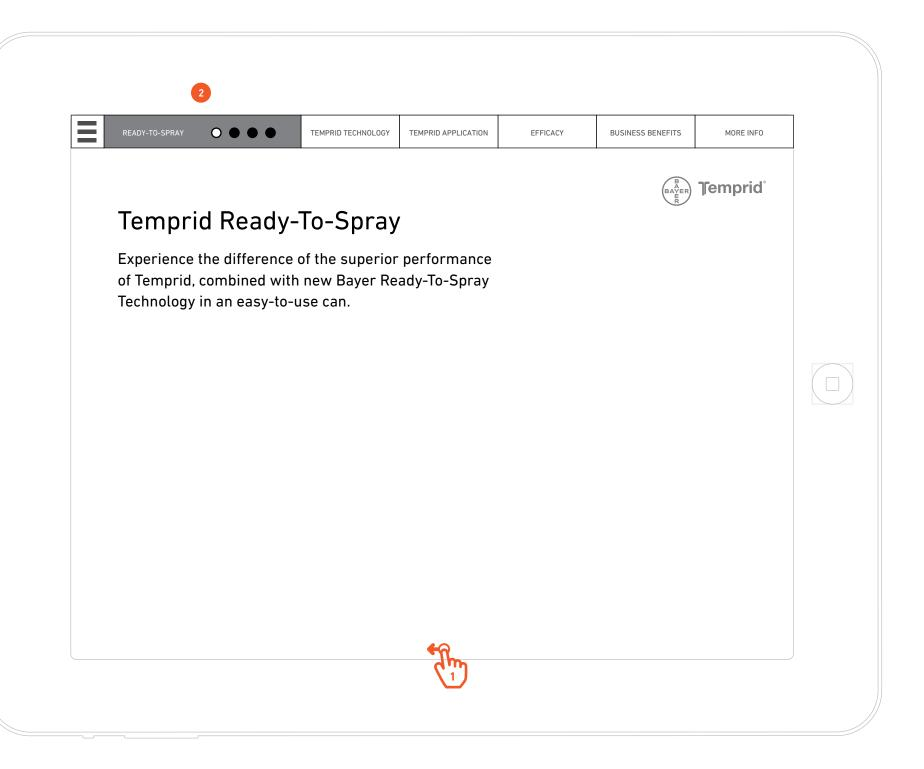


PAGE |

# 1.0 Temprid Ready-To-Spray Difference

### Funtionality

- 1 Swipe to continue to next screen.
- Ready-To-Spay navigation element expanded to show number of screens and where the user is currently.

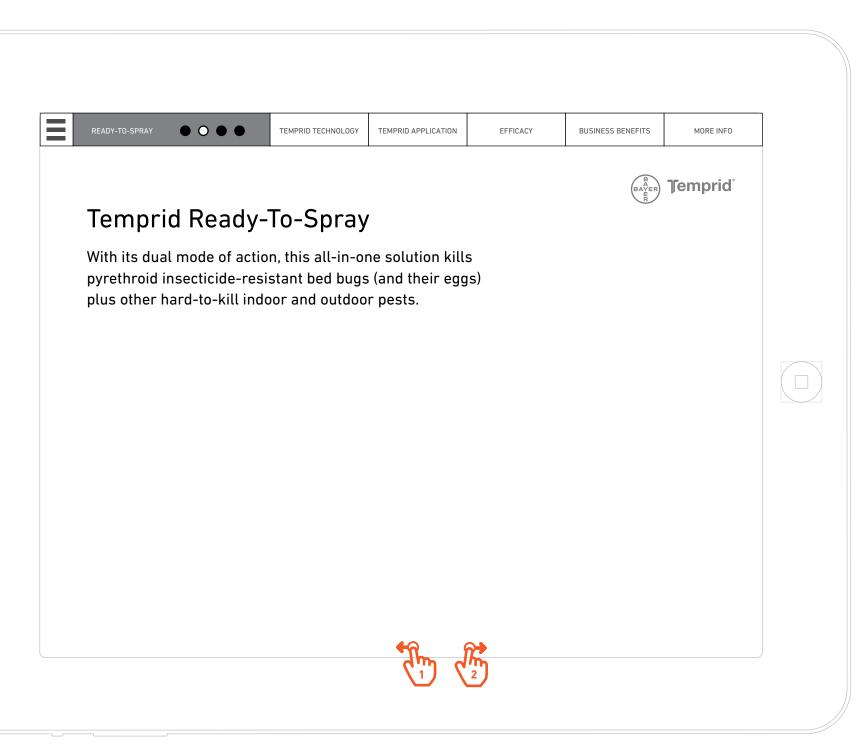




# 1.1 Temprid Ready-To-Spray Technology

#### Funtionality

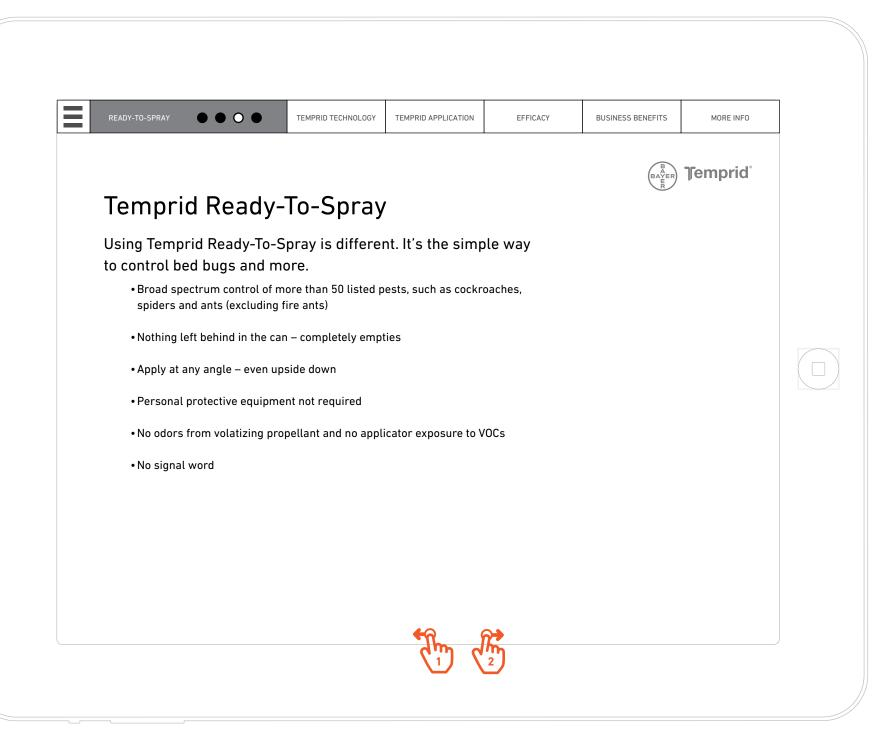
- 1 Swipe to continue to next screen.
- 2 Swipe to return to previous screen.



# 1.2 Temprid Ready-To-Spray Versus Aerosol

#### Funtionality

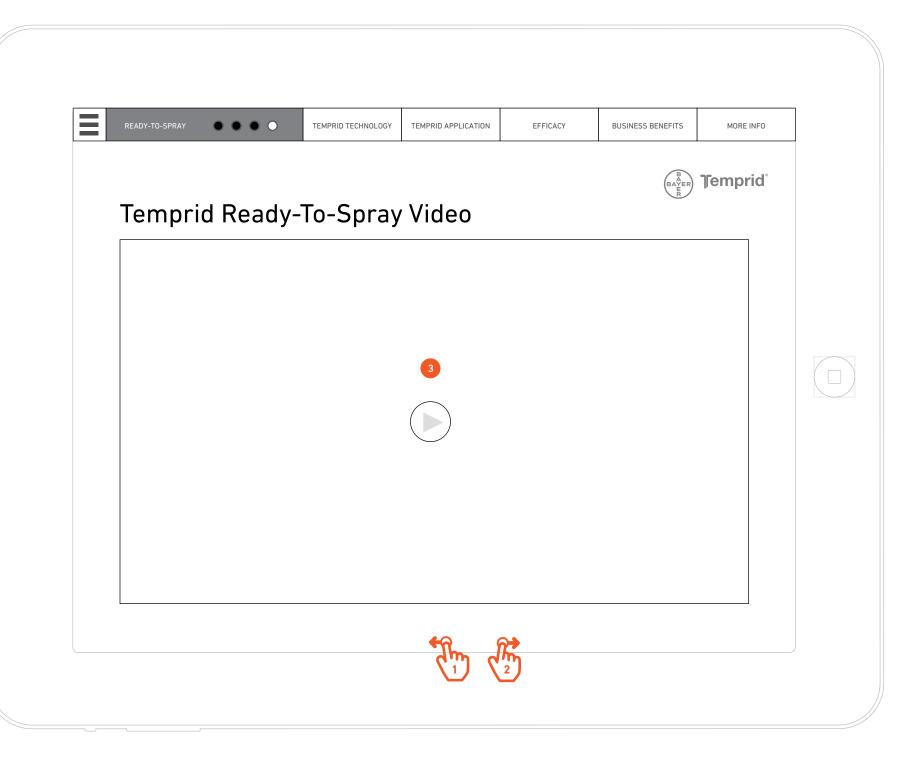
- 1 Swipe to continue to next screen.
- 2 Swipe to return to previous screen.



# 1.3 Temprid Ready-To-Spray Video

### Funtionality

- 1 Swipe to continue to next screen.
- 2 Swipe to return to previous screen.
- 3 Video player: Video content is in development.



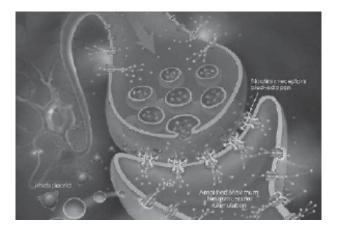
# 2.0 Temprid Solution Technology

#### Funtionality

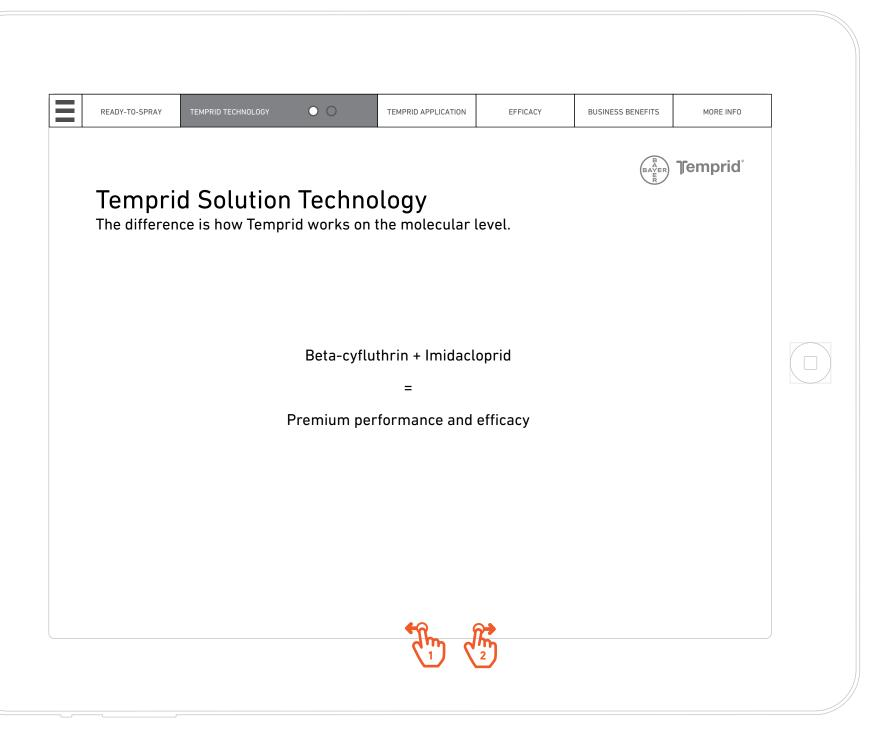
- 1 Swipe to continue to next screen.
- 2 Swipe to return to previous screen.

#### **Creative Direction**

Creative to redevelop graphic below:



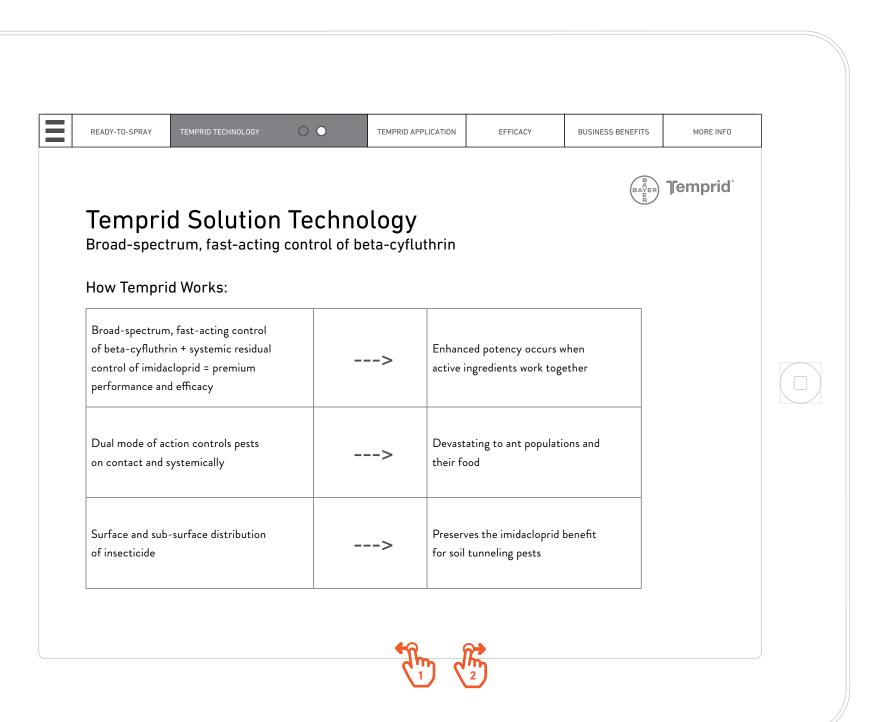
(Demonstrated at molecular level by electrophysiological measurements on single neurons and extracellular recordings from intact nerve cord preparations. (Ebbingshaus-Kintscher et al.)



# 2.1 Temprid Solution Technology How Temprid Works

#### Funtionality

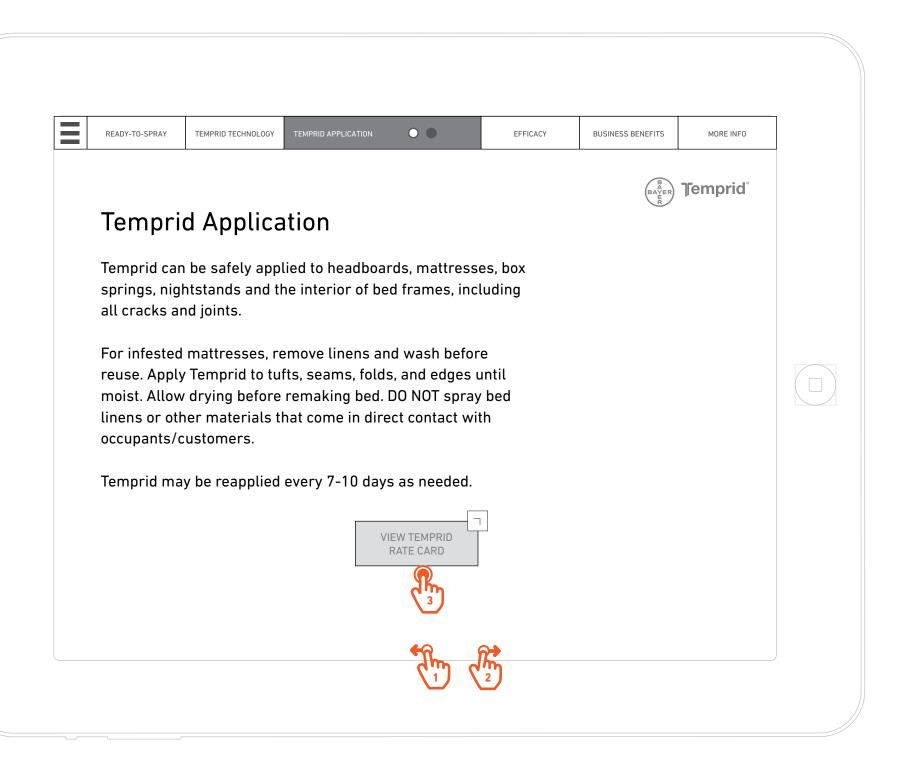
- 1 Swipe to continue to next screen.
- 2 Swipe to return to previous screen.



# 3.0 Temprid Application

#### Funtionality

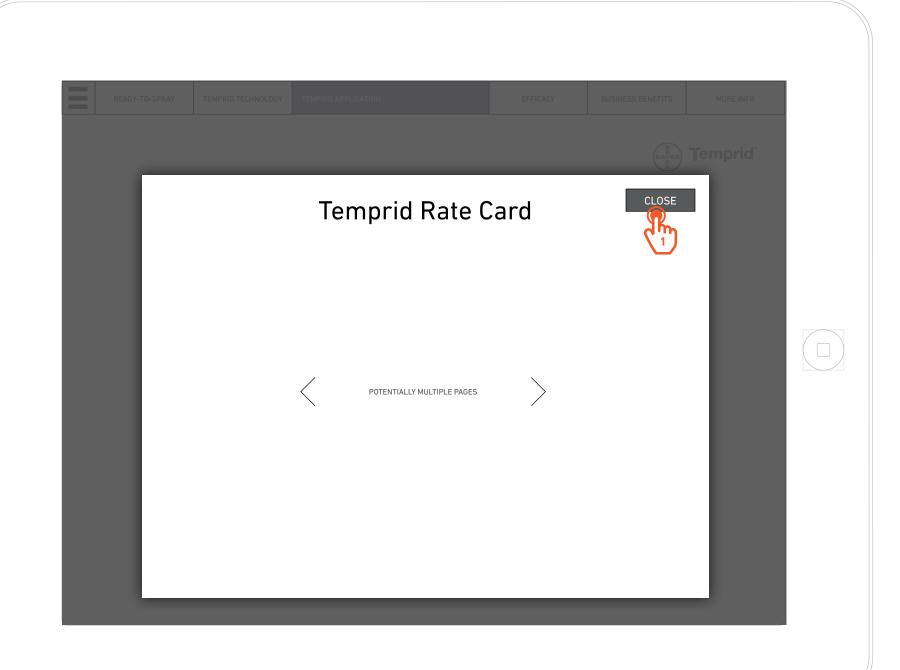
- 1 Swipe to continue to next screen.
- 2 Swipe to return to previous screen.
- 3 Tap: Launches a graphic overlay.



# WIREFRAMES 3.0.1 Temprid Rate Card -Overlay

### Funtionality

1 Tap on Close Button returns user to current screen.

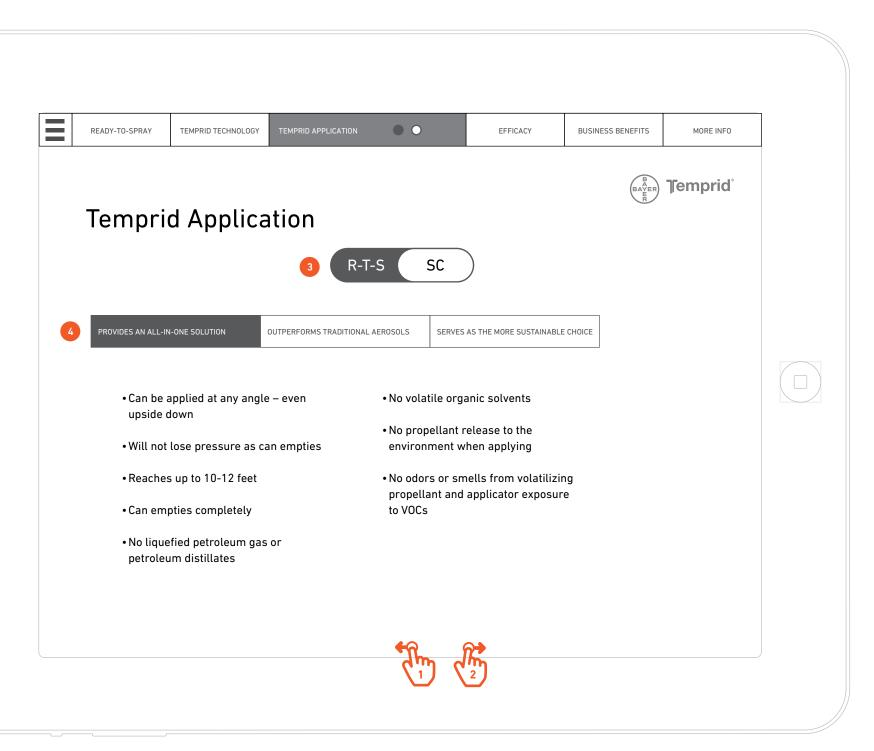




# WIREFRAMES 3.1.1.1 Temprid Ready-To-Spray/ Provides an All-in-One Solution

#### Funtionality

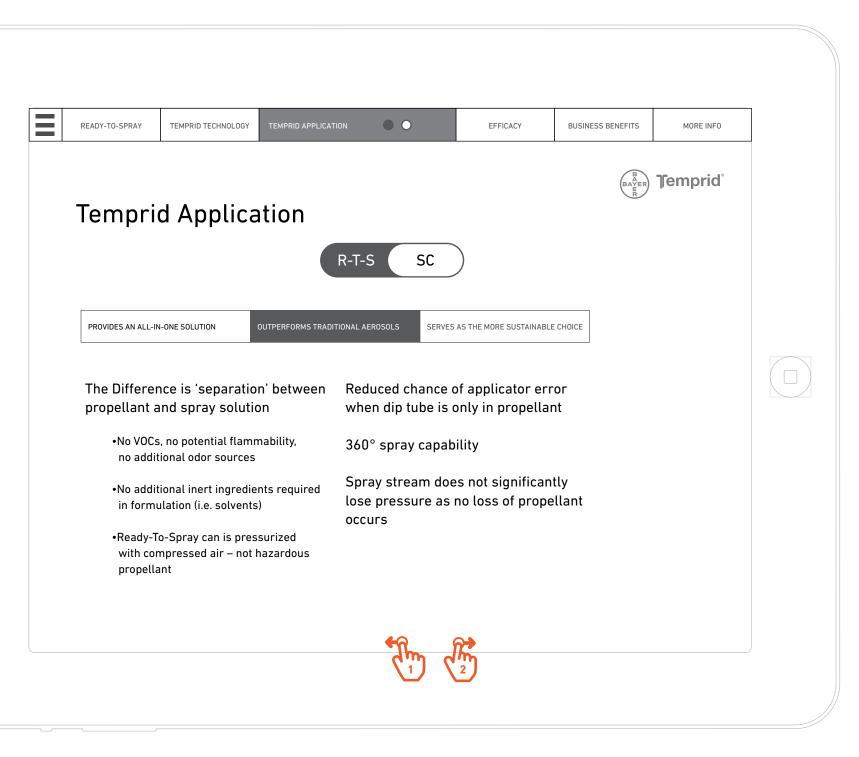
- 1 Swipe to continue to next screen.
- 2 Swipe to return to previous screen.
- 3 Toggle switch: Users can switch product views related to Temprid Application.
- 4 Benefit tabs: Users can view supporting content related to each benefit.



# 3.1.1.2 Temprid Ready-To-Spray / Out Performs Traditional Aerosols

#### Funtionality

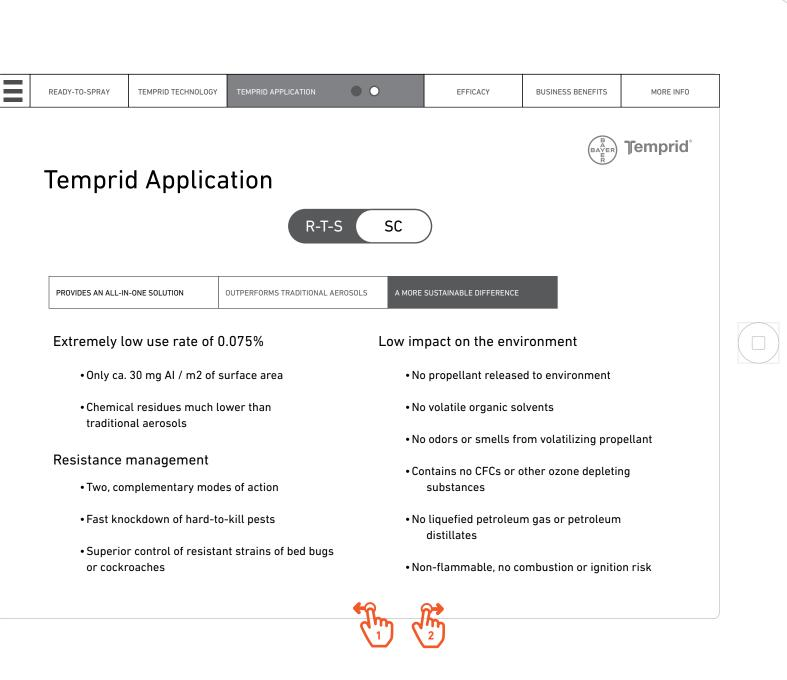
- 1 Swipe to continue to next screen.
- 2 Swipe to return to previous screen.



# 3.1.1.3 Temprid Ready-To-Spray / Serves as the More Sustainable Choice

### Funtionality

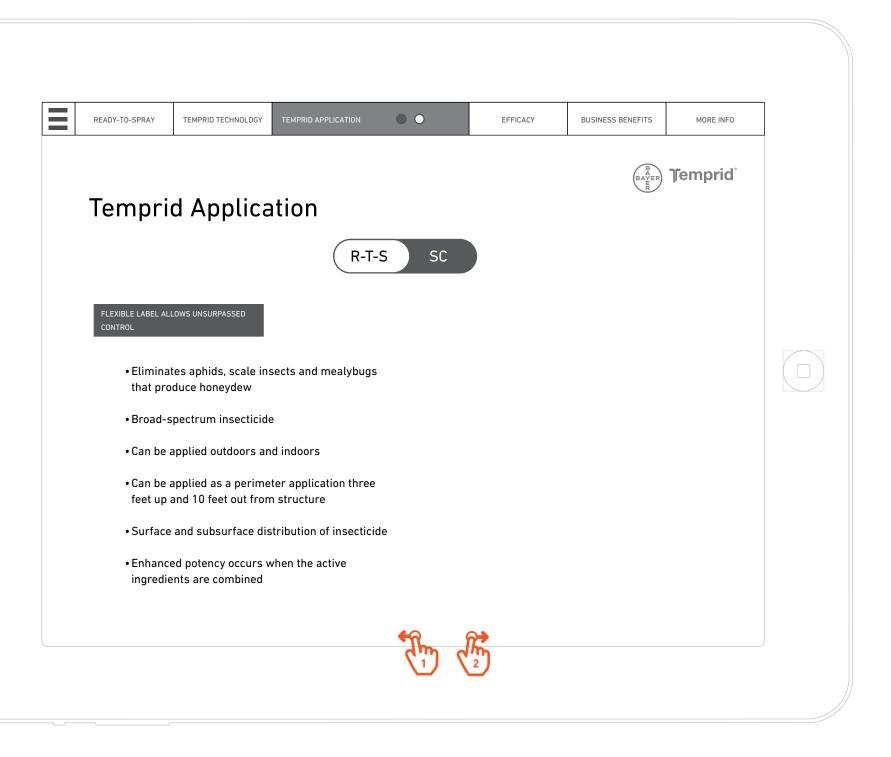
- 1 Swipe to continue to next screen.
- 2 Swipe to return to previous screen.



# WIREFRAMES 3.1.2.1 Temprid SC / Flexible Label Allows Unsurpassed Control

#### Funtionality

- 1 Swipe to continue to next screen.
- 2 Swipe to return to previous screen.



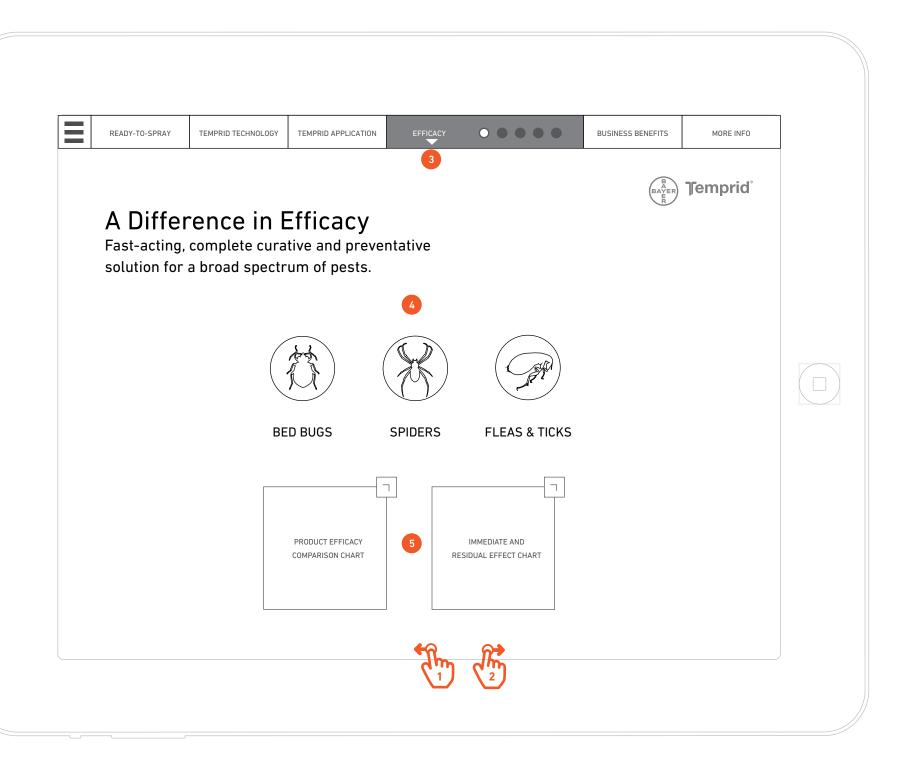
# 4.0 Efficacy

### Funtionality

- 1 Swipe to continue to 4.1 Bed Bugs.
- 2 Swipe to return to previous screen.
- 3 Drop down sub-navigation.

EFFICACY
BED BUGS
SPIDERS
FLEAS AND TICKS

- 4 Tap icon: Takes user to specific sub section of Efficacy.
- 5 Tap chart: Launches overlay screen to display large chart view.

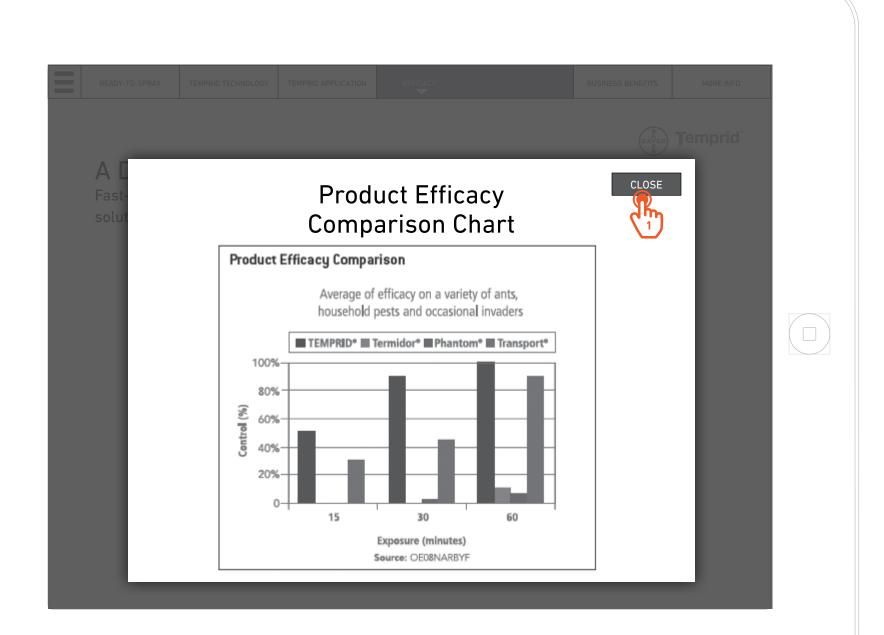




# WIREFRAMES 4.0.1 Product Efficacy Comparison Chart - Overlay

### Funtionality

1 Tap on Close Button returns user to current screen.

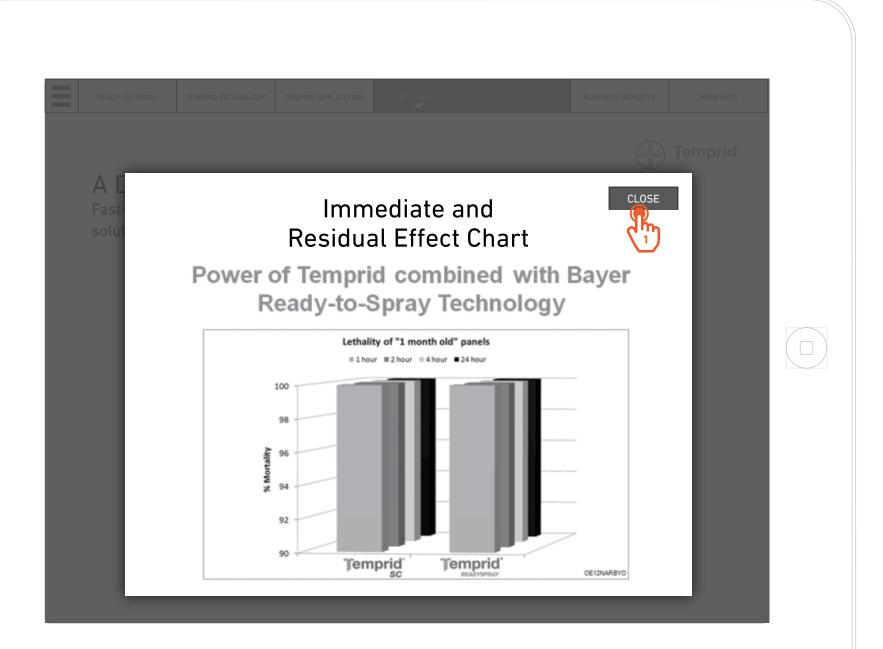




# 4.0.2 Immediate and Residual Effect Chart - Overlay

### Funtionality

1 Tap on Close Button returns user to current screen.

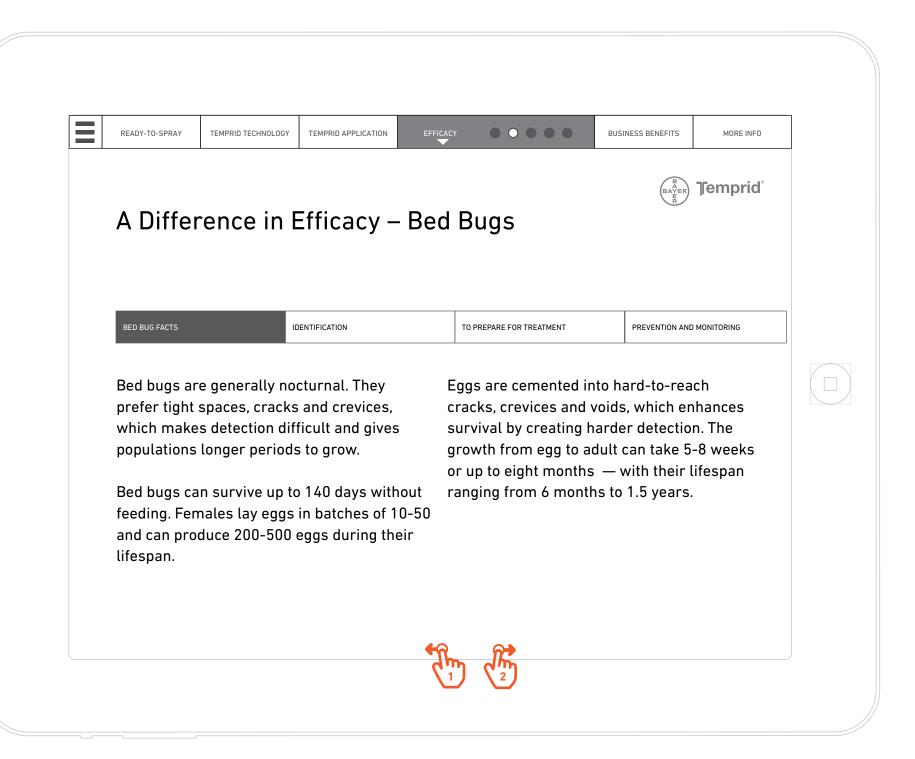


GLOBAL PRAIRIE

# WIREFRAMES 4.1.1 Bed Bugs - Facts

#### Funtionality

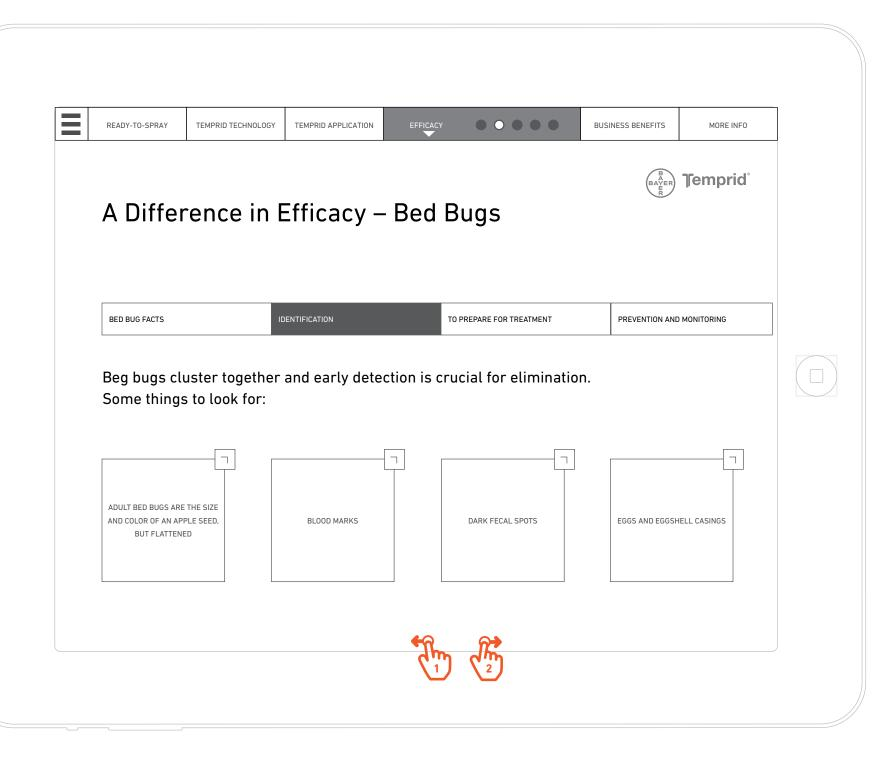
- 1 Swipe to continue to 4.2 Spiders.
- 2 Swipe to return to previous screen.



# WIREFRAMES 4.1.2 Bed Bugs - Identification


### Funtionality

- 1 Swipe to continue to 4.2 Spiders.
- 2 Swipe to return to previous screen.






4.1.2.1 Bed Bug Identification -Overlay






WIREFRAMES 4.1.2.2 Bed Bug Bite Marks -Overlay






WIREFRAMES 4.1.2.3 Bed Bug Dark Fecal Spots -Overlay





WIREFRAMES 4.1.2.4 Bed Bugs Eggs and Egg Casings - Overlay

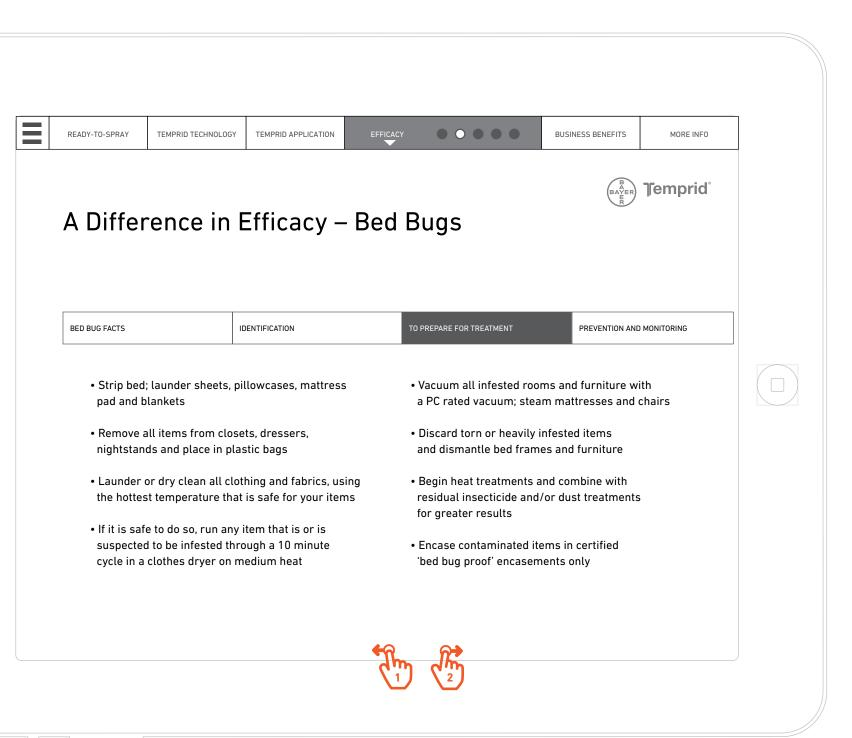




# 4.1.3 Bed Bugs - To Prepare For Treatment

### Funtionality

- 1 Swipe to continue to 4.2 Spiders.
- 2 Swipe to return to previous screen.



# 4.1.4 Bed Bugs - Preventing and Monitoring

### Funtionality

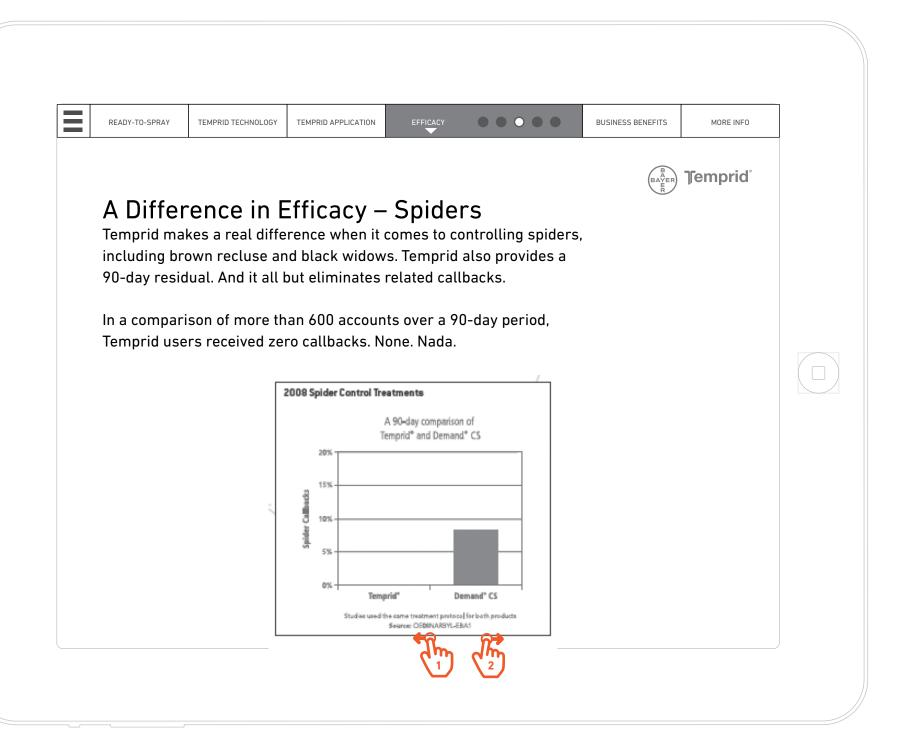
- 1 Swipe to continue to 4.2 Spiders.
- 2 Swipe to return to previous screen.

	NOLOGY TEMPRID APPLICATION			BUSINESS BENEFITS	MORE INFO
				BA BAYER	Temprid°
A Difference	in Efficacy –	Bed	Bugs	R	
BED BUG FACTS	IDENTIFICATION		TO PREPARE FOR TREATMENT	PREVENTION AND	) MONITORING
Steps may be taken to	o prevent the spread o	of bed l	ougs and include:		
• Educating customers t		of bed l	ougs and include: •Treating harborages wit	h properly labeled	residual
• Educating customers t eliminate bed bugs	that sanitation will NOT	of bed l	-		residual
• Educating customers t	that sanitation will NOT	of bed l	• Treating harborages wit	and voids	residual
<ul> <li>Educating customers telliminate bed bugs</li> <li>Advising customers to</li> </ul>	that sanitation will NOT o have a clutter free nd after treatment	of bed l	<ul> <li>Treating harborages wit</li> <li>Dusting electrical boxes</li> </ul>	and voids	residual
<ul> <li>Educating customers to eliminate bed bugs</li> <li>Advising customers to environment before ar</li> <li>Moving furniture from infested furniture</li> </ul>	that sanitation will NOT o have a clutter free nd after treatment a contact with walls and cresses, beds, harborages,	of bed l	<ul> <li>Treating harborages wit</li> <li>Dusting electrical boxes</li> </ul>	and voids	residual

# 4.2 Spiders

### Funtionality

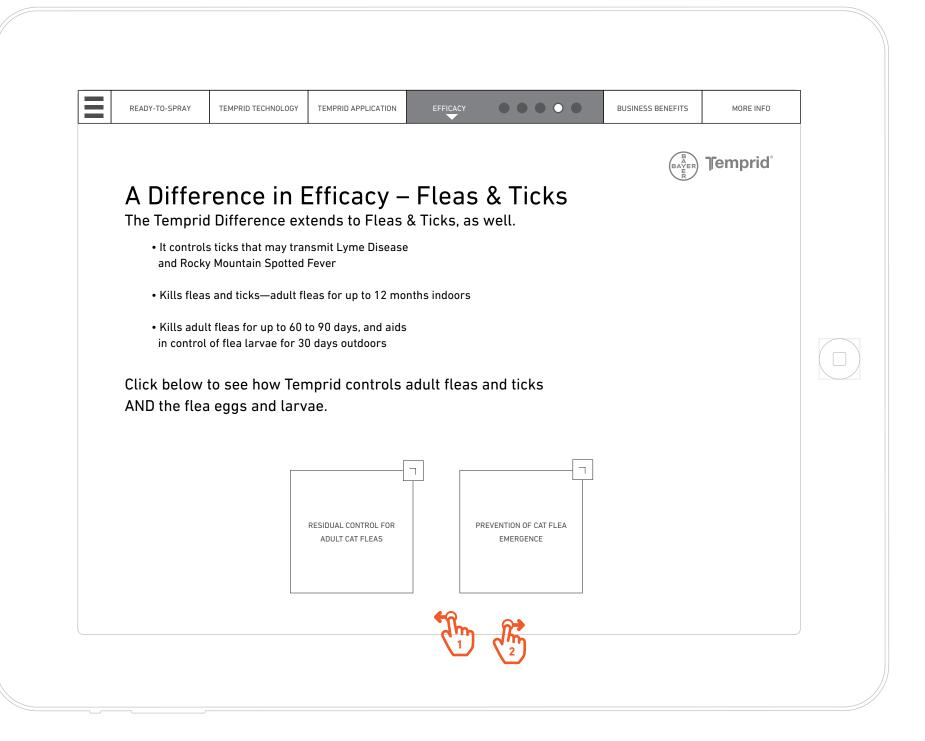
- 1 Swipe to continue to 4.3 Fleas and Ticks.
- 2 Swipe to return to 4.1 Beg Bugs.



# 4.3 Fleas and Ticks

### Funtionality

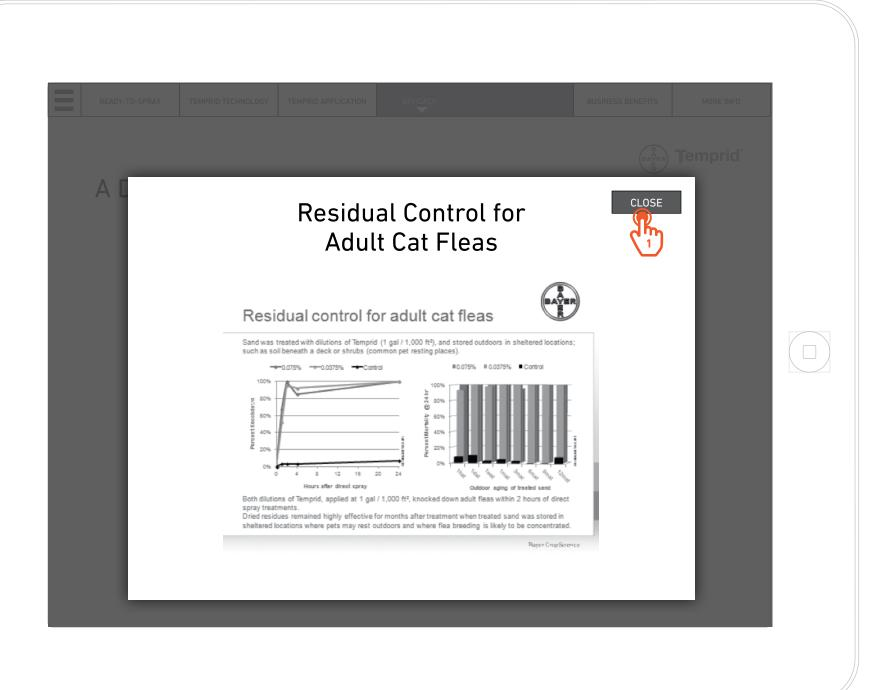
- 1 Swipe to continue to next screen.
- 2 Swipe to return to 4.2 Spiders.



## 4.3.1 Residual Control for Adult Cat Fleas - Overlay

### Funtionality

1 Tap on Close Button returns user to current screen.

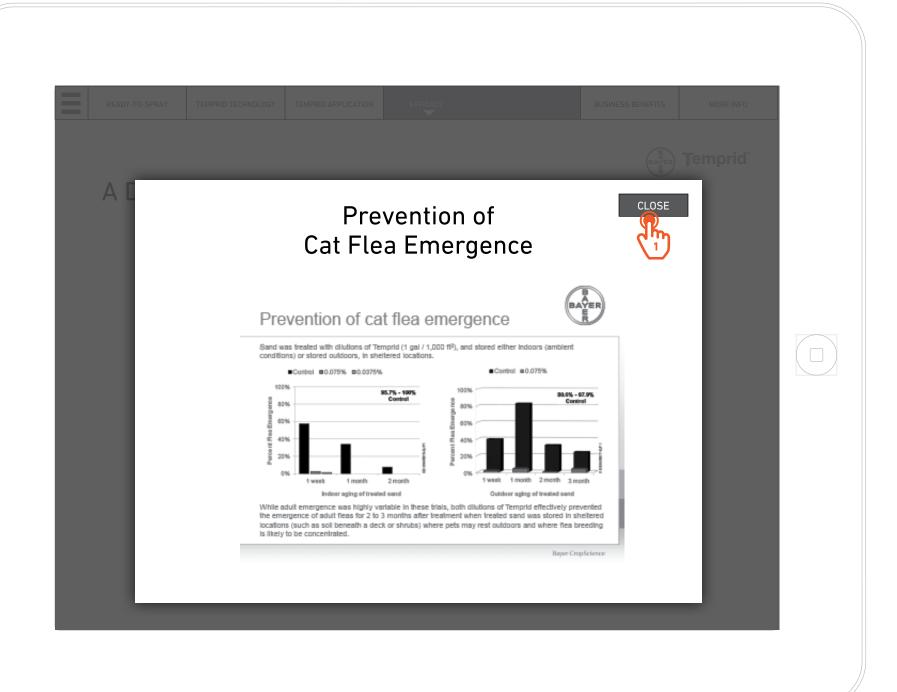




## 4.3.2 Prevention of Cat Flea Emergence - Overlay

### Funtionality

1 Tap on Close Button returns user to current screen.





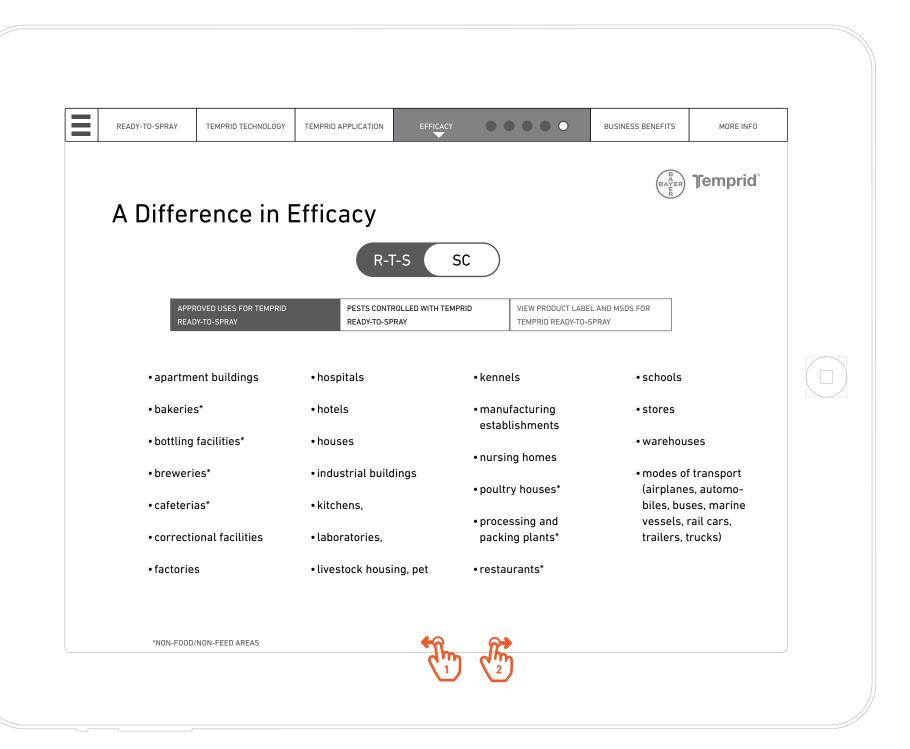
## WIREFRAMES 4.4.1.1 Approved Uses For Temprid-Ready-To-Spray

### Funtionality

- 1 Swipe to continue to next screen.
- 2 Swipe to return to 4.3 Fleas and Ticks.

#### **Creative Direction**

Product shots could be used as the toggle switch.

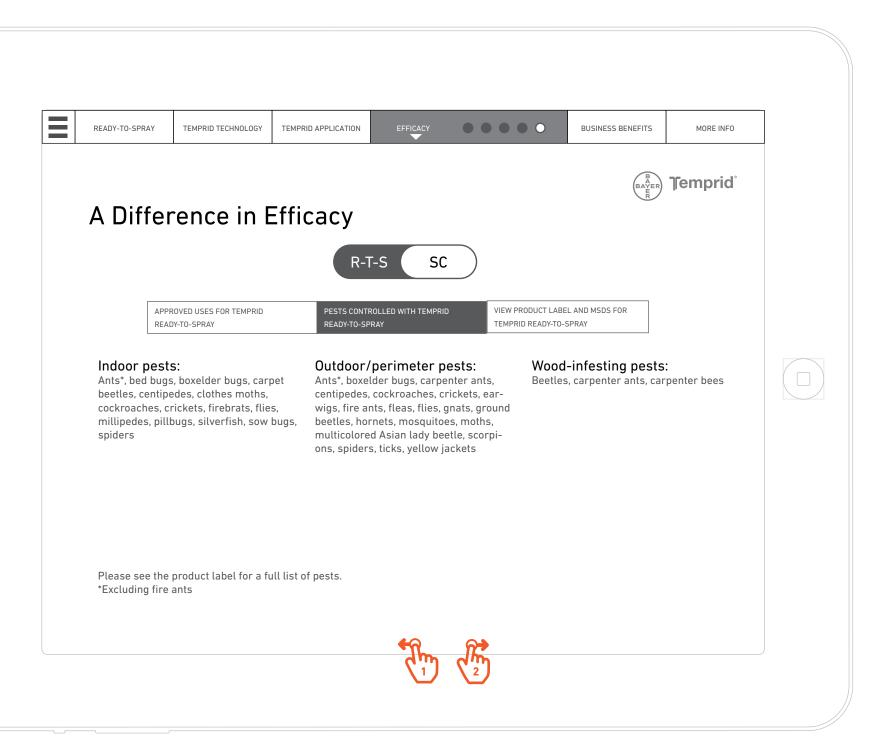




## 4.4.1.2 Pests Controlled With Temprid-Ready-To-Spray

### Funtionality

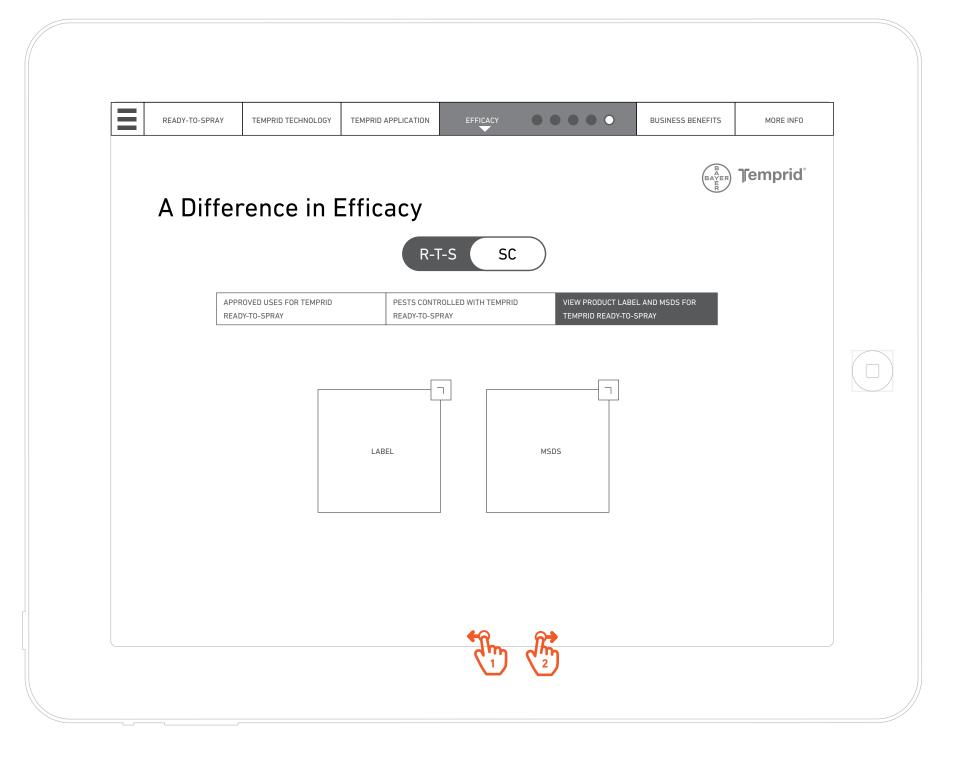
- 1 Swipe to continue to next screen.
- 2 Swipe to return to 4.3 Fleas and Ticks.



## 4.4.1.3 Product Label & MSDS For Temprid Ready-To-Spray

### Funtionality

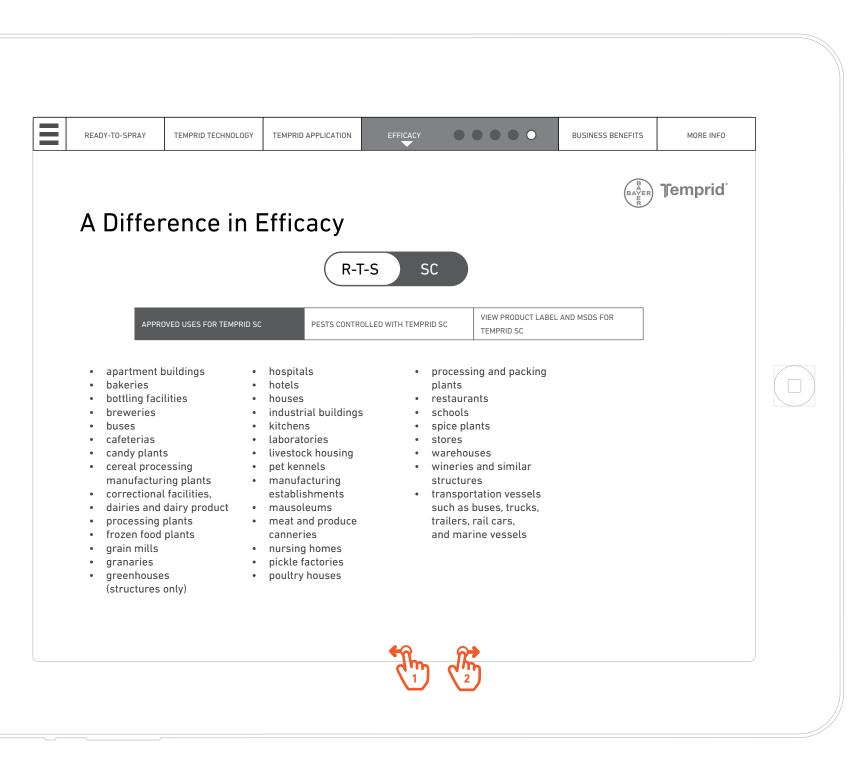
- 1 Swipe to continue to next screen.
- 2 Swipe to return to 4.3 Fleas and Ticks.



4.4.2.1 Approved Uses for Temprid SC

### Funtionality

- 1 Swipe to continue to next screen.
- 2 Swipe to return to 4.3 Fleas and Ticks.

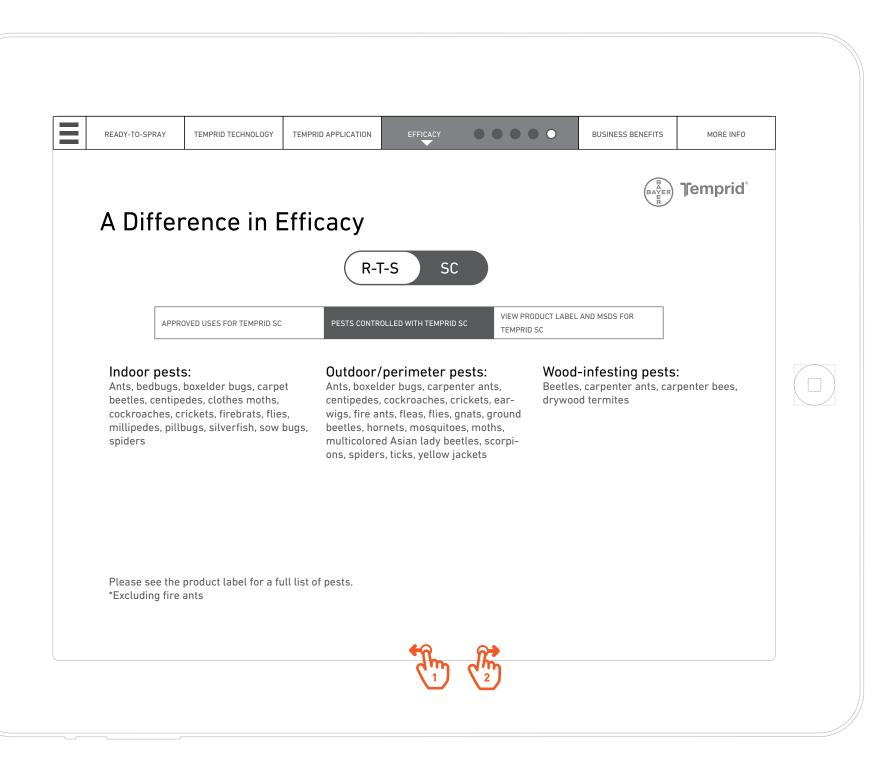




## 4.4.2.2 Pests controlled With Temprid SC

### Funtionality

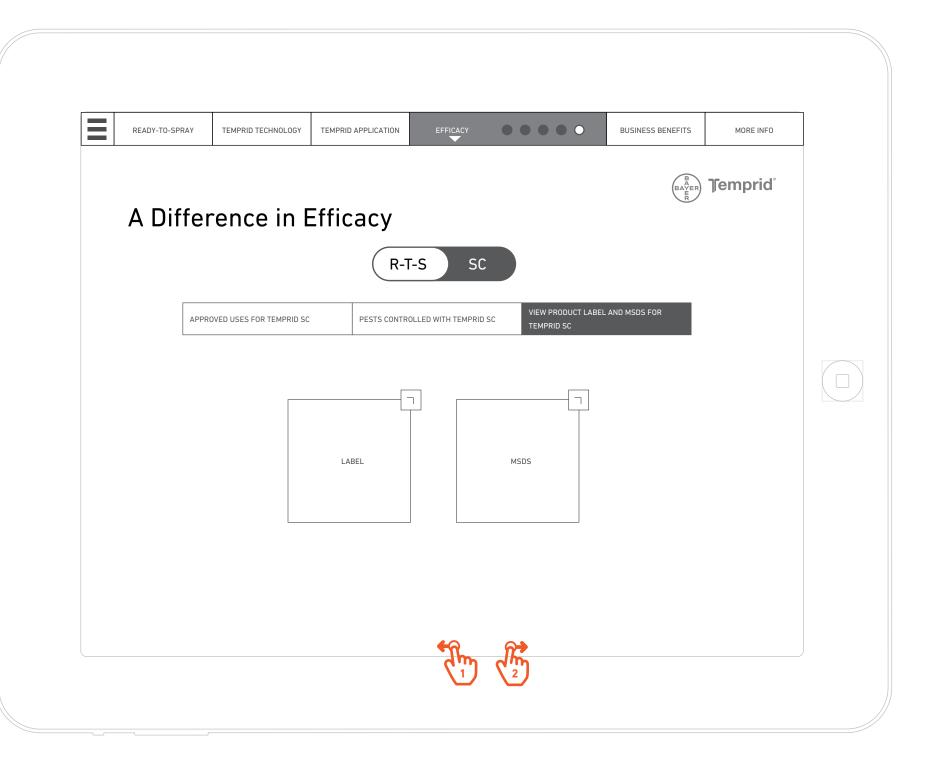
- 1 Swipe to continue to next screen.
- 2 Swipe to return to 4.3 Fleas and Ticks.



## 4.4.2.3 Product label and MSDS for Temprid SC

### Funtionality

- 1 Swipe to continue to next screen.
- 2 Swipe to return to 4.3 Fleas and Ticks.



## 5.0 Business Benefits

### Funtionality

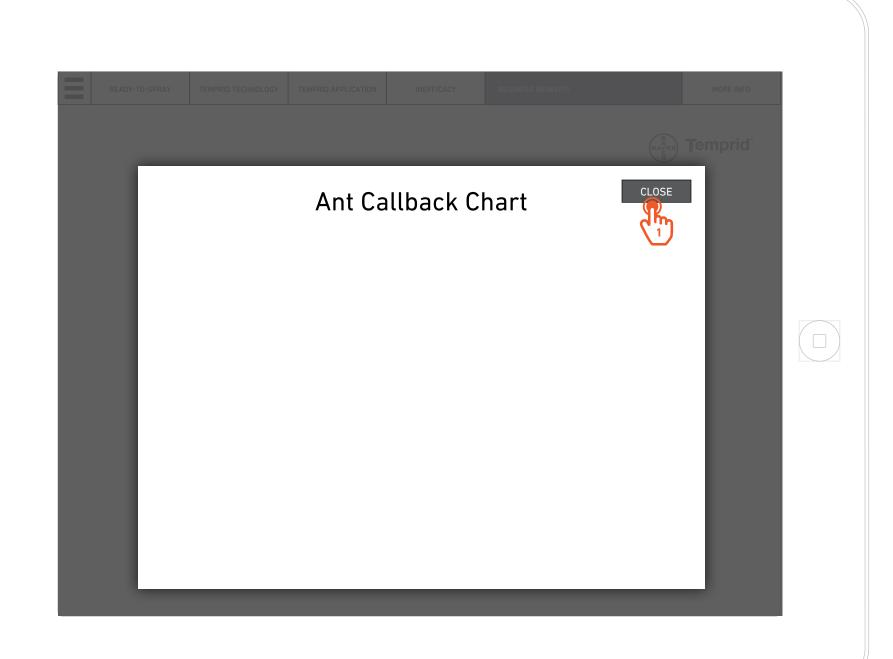
- 1 Swipe to continue to next screen.
- 2 Swipe to return to previous screen.
- 3 Tap launches overlay to display chart.
- 4 Tap launches overlay to display chart.



## 5.0 Business Benefits Ant Callbacks Overlay

### Funtionality

1 Tap to return to current slide.

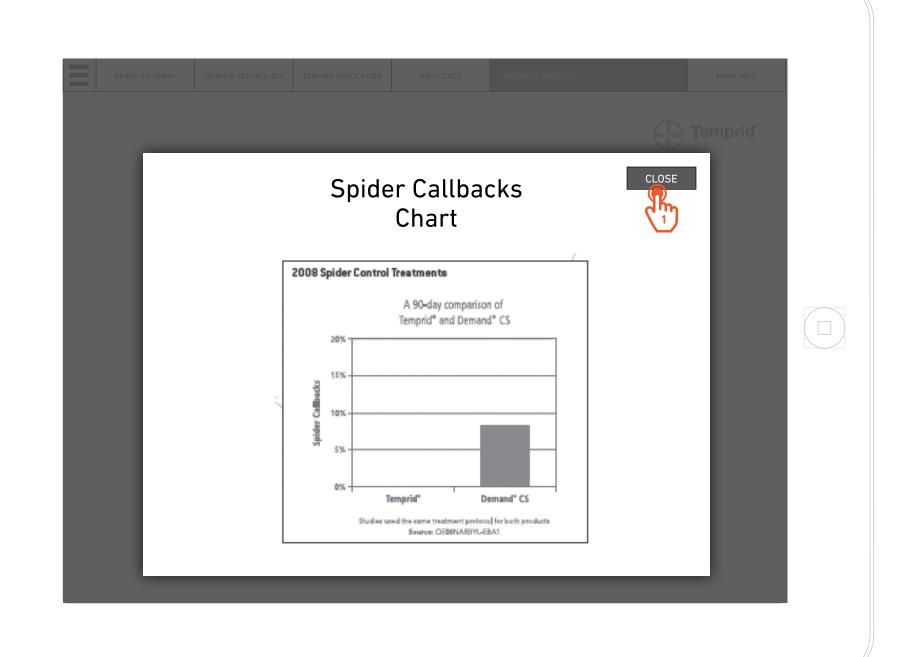




### WIREFRAMES 5.0.1 Business Benefits Spider Callbacks Overlay

### Funtionality

1 Tap to return to current slide.





### WIREFRAMES 6.0 Request More Information

Funtionality

 Form submission is executed and user is presented feedback regarding the success or failure of the submission.

READY-TO-SPRAY	TEMPRID TECHNOLOGY	TEMPRID APPLICATION	EFFICACY	BUSINESS BENEFITS	MORE INFO	• •
	st More In					) <b>Temprid</b> °
FIRST NAME		LAST NAME			Product Guic I GUIDE RID GUIDE FOR CONSUMER RID REFERENCE GUIDE	
OPTIONAL FIELD	R A SAMPLE OF YOUR FAVORI				Whitepapers	
	3BREVIATED FORM OF THIS PF					



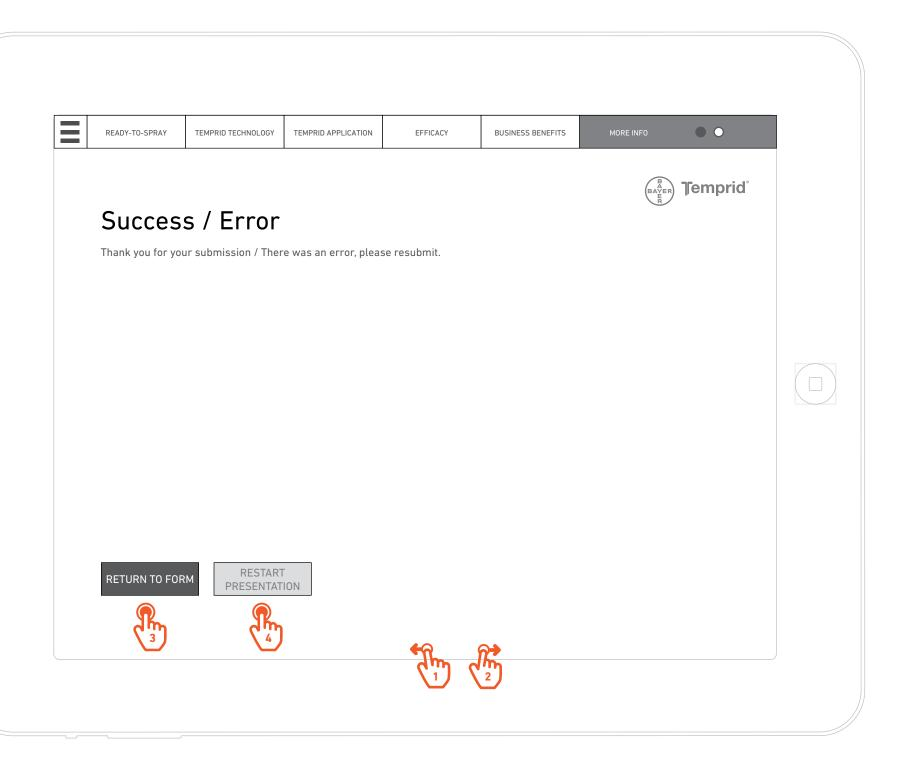
### 6.1 Form Submission Feedback

### Funtionality

1 Swipe to continue to the start of the presentation.

#### 2

- 3 Returns user to a blank form to submit another profile.
- 4 Returns user to the start of the presentation.



### wireframes 0.0 Menu

### Funtionality

 Hidden menu: Provides access to presentation resources, like videos that are used throughout the app.

Screen content will slide to the right to reveal menu items.

	INTRODUCTION	READY-TO-SPRAY	TEMPRID TECHNOLOGY	TEMPRID APPLICATIONS	EFFICACY	BUSINESS BENE	
Video Library							
Ant Control						• • • • • • • • •	
Bed Bug Control							
Combatting Perimeter Pests							
How To Use Temprid SC							
Eliminating Bed Bugs With Temprid							
Introducing Temprid							
The Temprid Difference							
Whitepapers							
Dual-Action Bed Bug Killers							
Product Guides							
Ant ID Guide							
Temprid Guide for Consumers							
Temprid Reference Guide							

